

Who is Imperial Outdoors?

elson Industries has been manufacturing custom ice fishing houses for over 10 years. Since the beginning, we've worked hard to provide the best quality product available, then, we work to improve it.

Imperial Outdoors was born from this cold-weather, enjoy nature to it's fullest, personality. We simply don't know how to do it any other way. We pay special attention to the functionality and usability of our product, not just the aesthetic. Our employees are outdoor enthusiasts and we field test our own products regularly to ensure we're providing the best user experience and quality possible. We are fortunate to have low employee turnover, which translates to knowledgeable, skilled employees that are passionate about what we do.

Taking our acquired knowledge over the past decade, we've created a product that ranks a step ahead of the competition. The Imperial XploreRV is NOT just another mass-produced "off grid" camper that looks pretty in a parking lot, but disappoints on the trail. We've taken the time to ensure all of our components are built to withstand the abuse of actually driving off-road as well. XploreRV boasts a rocksolid powder coated steel frame that uses an independent off-road suspension. If you find obstructions large enough, we made sure the sensitive components like plumbing and wiring are well above frame level to avoid damage. Metal skid plates protect the water tanks for additional peace-of-mind. Adding to the over-engineered toughness, our innovative construction and insulation methods provide comfort in temperatures down to -40°F. Lightweight, insulated acrylic windows also help to seal out the elements, while providing a spectacular view of your surroundings. XploreRV is a true 4-season, off-road camper designed specifically for those looking to take their RV on a remote outdoor adventure. It is our passion to provide not only the best product, but also the best user experience to match!

Check out our package options to customize your XploreRV to match your adventure. Our accessory racks, storage options and utility upgrades are sure to make your adventure more enjoyable. Imperial is built from the ground up with owner satisfaction and usability at the forefront of our mind.

"We stand by our craftsmanship by offering industry standard warranties on all of our products. It is important to us that our customers are happy with their investment. We pride ourselves on our quality and customer service."



What is XploreRV?

onceived on a frozen lake in the Northern United States, you may find this beast roaming anywhere traditional RV's won't go. That same frozen lake, a muddy mountain road, hiding deep in the woods, you'll be hard pressed to find one at a roadside RV park. Built to exceed the boundaries of a traditional camper, XploreRV is your all-weather, all-terrain home away from everything!

Why?... Because we can.

The off-grid camper has been gaining popularity in the US over the last few years, and we wanted to introduce a high quality, American Made unit that out-performs all others on the market. We've been building ice fishing houses that are used and abused over rugged ice roads and get drug over ice ridges and snowbanks to find the best fishing spots for over a decade. Then we thought, "why not ramp it up a bit and apply this concept to a true off-road camper?" Built using the knowledge we've gained in the fish house industry, XploreRV will keep you comfortable down to -40°F. The beefed up chassis and suspension along with added power management improvements make this unit a superior off-road, off-grid getaway vehicle.

Standard Features



Standard Features (Model Specific)

- Off-road reinforced, coated steel frame
- Full Skid Plates
- D-Ring recovery points
- Fully insulated composite exterior walls with gelcoat surface
- 1pc, fully insulated composite floor and fully walkable composite roof
- Twin 20lb LP Fuel Tanks
- Cold Weather LP Furnace
- Low-profile, high efficiency 12V(DC) Roof-Mounted A/C
- Bluetooth Speaker
- Full Kitchen w/induction cooktop, 12V refrigerator and kitchen sink
- Full Bathroom w/shower and dry flush toilet (no black water tank to deal with in the back-country)
- Upgraded 60 gallon fresh & 60 gallon grey water tanks
- Convertible Dinette
- Full Size Bed (RV Full) w/bedding
- LED interior & exterior lighting
- Off-Road Lighting
- Conveniently placed 120V outlets & USB charging ports
- Roof-mounted MaxxAir ventilation system
- 270° Awning
- Exterior Pass-Through Storage
- Exterior 120V Power Outlet
- RVIA Certified

Xtreme Package (Standard Upgrades)

- Cruisemaster® ATX independent suspension (w/air bags, disc brakes, & parking brake)
- 265/75 R16 All-Terrain Tires
- Front Mounted Utility Box with LP & Generator Storage (generator not included)
- On-board Air Compressor
- Custom Roof rack
- Cruisemaster® Articulating Hitch
- Thermal Acrylic Windows
- 360ah Lithium Battery (STAGE 1)
- 240W Roof Mounted Solar System (STAGE 1)
- 2000W Inverter & Monitor Panel
- MPPT Solar Control & Battery Monitor
- Heated/Insulated Water Storage Tanks
- Outdoor Shower hookup
- ARK® Heavy Duty Rolling Tongue Jack & Leveling Jacks
- Customizable Rear Accessory Options









Standard Features

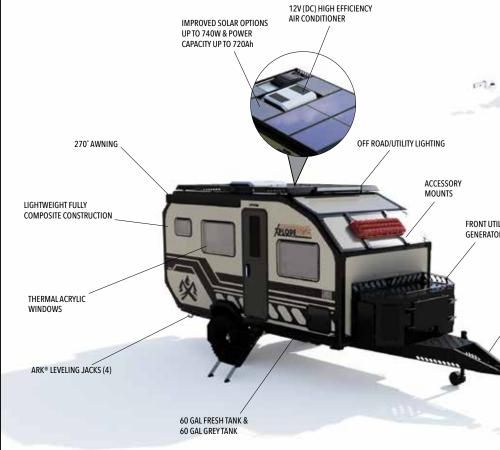




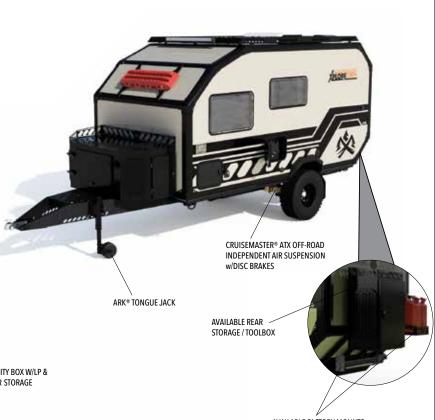








Standard Features



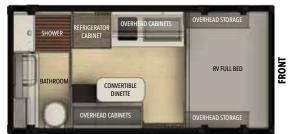
OVERALL LENGTH: 21' 6" (Hitch to Back Wall) SLEEPING CAPACITY: 2+ DESCRIPTION: 2023 X145 MODEL HIGHLIGHTS CABIN DIMENSIONS: 14' 6" L X 7'0" W REVISION #: REV. 07-2022 MODEL LINE:







AVAILABLE FACTORY MOUNTS POWDER COATED STEEL FRAME FOR YOUR FAVORITE OFF-ROAD ACCESSORIES



FLOOR PLAN

CRUISEMASTER® ARTICULATING HITCH W/PARKING BRAKE



Package Options

Customizable Options Power Storage

- STAGE 2 720Ah: (2) 360Ah Lithium Batteries
- STAGE 3 1080Ah: (3) 360Ah Lithium Batteries

Solar Output

• STAGE 2 - 740W: (7) Glass Solar Panels

Accessory Options

Rear

(unit accomodates 2 rear accessory mounting locations + hi-lift jack mounts)

- Spare Tire Mount w/Full Size Spare
- Jerry Can Mount (fits standard NATO Jerry Cans not included)
- Rear Utility Box
- Auxillary Grid Panels (mounts to Front or Rear Utility Box)
- Accessory Grid Panel (mounts to rear accessory bracket)
- Hi-Lift Jack Mount (Hi-Lift Jack not included)

Front

- Traction Board Mount
- Auxillary Grid Panels (mounts to Front or Rear Utility Box)











Package Options








HI-LIFT JACK MOUNT (JACK NOT INCLUDED)



Specifications



Specifications



	DESCRIPTION: 2023 X145 MODEL HIGHLIGHTS	CABIN DIMENSIONS: 14' 6" L X 7'0" W
45 7 in 91in		REVISION #: 1-2023
9 in		7 -
lbs		
lbs		
Ibc	8	
105 The		
. IDS	≥ 3	10
R16	- 100	
R16		4 1
R16 5 in 8 in	ODEL LI	ODEL#:
R16 5 in 8 in Gal	MODEL LINE:	MODEL#: X145
R16 5 in 8 in Gal Gal	MODEL LI	XI4
7 in Plin Plin Plin Plin Plin Plin Plin P	MODEL LI	OORJ MODEL#: X145

OVERALL LENGTH: 21' 7" (Hitch to Back Wall)

SLEEPING CAPACITY: 2+

SPECIFICATIONS:	X145
Overall Length (not including rear accessories)	21 ft 7 in
Overall Width (including fenders)	91in
Overall Height	9 ft 9 in
Unit Weight	4400 lbs
Max Trailer Capacity (GVWR)	6172 lbs
Tongue Weight	450 lbs
Cargo Capacity	1772 lbs
Axle Weight Rating	6172 lbs
Tire Size	265/75 R16
Interior Height (floor-to-ceiling)	75.5 in
Interior Width (wall-to-wall)	78 in
Fresh Tank Capacity	60 Gal
Grey Tank Capacity	60 Gal
Refrigerator Capacity	3.0 cu ft
LP Tank Capacity	(2x) 20 lb
Furnace	14,300 BTU
Air Conditioner (12V)	6,824 BTU
Battery Capacity	360 Ah Lithium (x1)
Solar Output	240 W
Ground Clearance (+/- 5" for Air Adj) (to skid plate)	21 in
Ground Clearance (+/- 5" for Air Adj) (to frame)	24 in
Sleeping Capacity	2+
Frame Material	Closed Tube Steel
Frame Coating	Powder Coat w/e-coat Primer



At-a-Glance











